

Sales Service

0086 592-8105999



After-Sales **0086 592–8105999**

Due to the continuous development of the company, the company reserves the right to change the product, operation, technology and other information without making any prior announcement. Therefore, the information in this document is for reference only and does not constitute any invitation or commitment. Evada may modify the above information without prior notice.



EVADA (Xiamen) Technology Co., Ltd.

ZIP Code: 361000

Tel: 0086 592-8105999 Fax: 0086 592-5746808

URL: WWW.EVADAPOWER.COM E-mail: SALES@EVADAUPS.COM

Address: No. 10, Xinyang Road, Haicang District, Xiamen, Fujian, China





Modular Uninterruptible Power System

















TABLE OF **CONTENTS**

1. About Evada	03
2. Modular UPS Overview	04
3. Key Values	05-11
I .HQ-MR Series	06
II.HQ-M Series	07-11
4.HQ-M Composition	12
5.HQ-M Accessories	13
6.Technical Specification	14-17
7.Cases	18-19

About Evada

Evada Profile

EVADA (Xiamen) Technology Co., Ltd., founded in 1998, with headquarter in Xiamen, currently has 31 sales and service branches nationwide and 2 branch offices in oversea. The group focuses on the field of power conversion products, energy storage system and data centers. The products cover modular UPS, high frequency UPS, low frequency transformer-based UPS, military-grade UPS, inverters, telecommunication power supplies, data center solutions and other customized products.

The products were widely used in telecommunication, railways, industry, broadcasting and television, medical, national defense, finance, government, education etc. In addition, EVADA has exported to Southeast Asia, Europe, Middle East, Africa etc.

EVADA will continue to implement the core values of self-confidence, efficiency, innovation and transcendence to achieve win-win with customers.

Globalization, localization





Factory assembly line Factory assembly line







Shenzhen Branch

Shenzhen Branch

04

05

Evada Modular UPS Overview







Power range: 20-1200kVA

Rated voltage: 380VAC/400VAC/415VAC 3P+N+PE

Rated frequency: 50/60Hz

Product description: Double conversion, Modular design

Application field

- Small, medium and large data centers
- Finance and banking critical infrastructure
- Commercial buildings and industrial complexes
- Healthcare
- Telecommunications bases
- · Process control equipment

Modular UPS Product Family

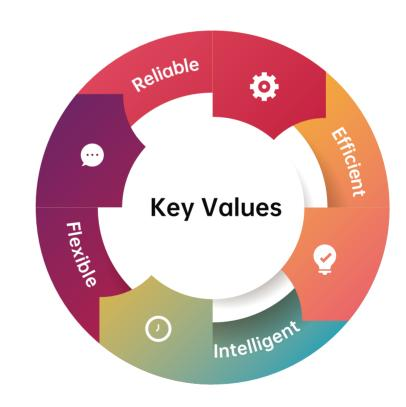


We develop and manufacture excellent modular products for users, creating the biggest values for customers.



HQ-M UPS provides multiple robust characteristics to minimize risks and make customers satisfied. With system efficiency as high as 96.5%, HQ-M UPS brings customer low operation expense.







With the availability of 20/25/30/40/50/60modules. Customers can make a flexible configuration with 20 to 1200kVA system capacity.

Equipped with smart human machine interfaces, HQ-M fits for all kinds of application requirements.



The Embedded Modular UPS



Features:

Reliable: adopt 1 + 1 DSP design to improve system operation and response speed.

Efficient: The system efficiency is as high as 96%; High power density ratio of 2U height for modules.

Flexible: Allowing 2/4/6 modules*20/25kVA modules to achieve different capacity for the system.

Simple: Embedded installation design for standard 19-inch cabinets; integrated with the power distribution modules, batteries, monitoring in one cabinet from 50kVA to 150kVA.

Value decomposition - Reliable

<< 6+1/10+2 Redundancy design

Power module N + X redundancy design, the system can provide up to 20% redundancy capacity under 100% load, reaching the highest level of rack Class B availability.

200kVA = (10+2)*20kVA modules.

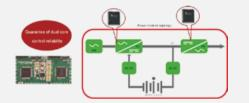
500kVA = (10+2)*50kVA modules.

300kVA = (6+1)*50kVA modules.



<< Dual DSP Design

The power module DSP adopts 1 + 1 design to improve the system operation and response speed and reduce the complexity of multi-module parallel control.



<< Redundancy design for Fans

The redundancy design of intelligent speed regulating fan will not affect the use of the whole module due to the abnormality of a single fan.



<< Redundant Monitoring

With LCD screen and LED indicator on each 50kVA power module, it allows independently monitoring module data and working status, to realize 1 + 1 redundant backup with the system display.



Value decomposition - Reliable

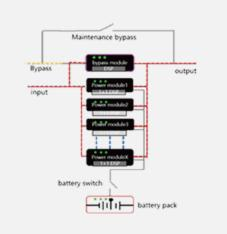
<< High environment adaptability

Power module with three defense design, high efficiency dust-proof, no fear of dust application environment for sensitive components, such as short-circuit, arcing and other fault risks.



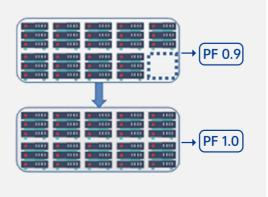
<< Decentralized control design

The system adopts decentralized control logic to avoid the risk of single point of failure caused by centralized control and load downtime. With this design, the power modules won't influence the other modules.



<< High load adaptability

The output power factor is up to 1.0. The loading capacity is increased by more than 10% than traditional UPS to make system more safe and reliable.



Value decomposition - Efficient

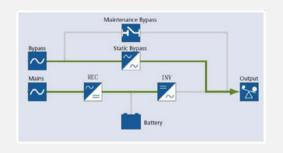
<< High efficiency at double conversion mode

The system efficiency is as high as 96.5%: the energy consumption and operation cost are saved by more than 15% each year. High efficiency significantly lowers operation costs and provides savings in cooling.



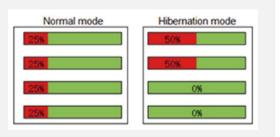
<< High efficiency at ECO mode

- Efficiency is more than 99% to maximize energy-saving.
- The load is powered by static bypass (the input range can be set) and the inverter is in "standby" state.
- If input is abnormal, the UPS will transfer to online mode in milliseconds to ensure power continuity and quality.



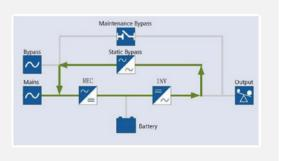
<< Intelligent hibernation function

The hibernation function can improve the efficiency of the system under light load and save energy. And no matter the system is in single mode or parallel mode, both modes are available.



<< Self-aging function

Intelligent and convenient self-aging function is to save energy by more than 95% (not necessary to rent fake load), saving operation and installation costs for users.



Value decomposition - Flexible

<< All hot swappable module design

- The system supports phased deployment and capacity expansion on demand to reduce the initial investment cost of customers.
- Both bypass module and power module support online hot plug, the operation is easy and safe, and the MTTR is less than 5minutes.



<< Multiple and flexible configurations

- Three switch built-in configuration solutions are selected on demand to save power distribution system and user investment.
- The top and bottom incoming cables are compatible, seamlessly adapt to the on-site distribution layout and save space.



<< Cold start function

When main power fail, the system supports direct battery startup to meet the requirements of multi scenario applications, easy for pre-check after installation.



<< Adjustable battery configurations

The ultra-wide battery regulation 30-44 units range helps to accurately match the battery capacity and flexibly utilize the old battery pack on site, saving customer investment.



Value decomposition - Intelligent

<< Touch screen for visual control

- 10 inch color touch screen: graphical display and abundant functions are available.
- Main page can directly show the current working status. All the running information of each part can be checked from display.



<< Intelligent battery management

 UPS can interacts with the lithium battery BMS system in real time to realize the intelligent management and linkage of the UPS to the battery and prevent the battery from getting out of control.



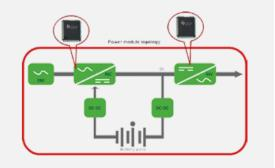
<< Abundant communication interfaces

Abundant communication interfaces and networking forms help to flexibly monitor the real-time operation status of UPS system:RS232/RS485/Dry contact/SNMP.



<< Complete Digital control

- Advanced dual DSP control technology, accurate and fast data processing, optimized circuit design, fast fault self-diagnosis and processing capabilities.
- Digital parallel current sharing technology: ensure the high power quality for IT equipment, and ensure the safe operation of user equipment.



HQ-M Composition



- 10 inch touch screen
- **2** Communication interface
- **3** Bypass module
- 4 Power module
- **5** Mechnical frame

- 6 Dust-proof net
- **7** Mains switch
- 8 Bypass switch
- 9 Maintenance bypass switch
- **10** Output switch

Value decomposition - Intelligent

<< Power module

- 2U height for 20/25/30kVA modules.
- 3U height for 40/50/60kVA modules.





60kVA

50kVA

<< Bypass module

The bypass module can provide continuous power supply for load in case the power modules are out of work. The bypass module features concentrated design, also provides abundant communication interfaces.



<< SNMP card (Optional)

The SNMP card supports remote monitor for the UPS, all running status and working parameters will be displayed on the monitoring page. With the SNMP card, the UPS can be remotely controlled by the operators.



<< LBS communication cable

The LBS communication cable is for load bus Synchronization control when the outputs of 2 UPS systems should be synchronous, which can ensure the outputs are with the same frequency and phase.



<< Parallel communication cable

The parallel communication cables are used for parallel connection system, which can ensure the parallel UPS sustain and share the load at the same time, and make sure the system runs in a logic way.



14 HQ-MR Series

Model	HQ-M40R	HQ-M50R	HQ-M80R	HQ-M100R	HQ-M120R	HQ-M150R		
Rated Capacity	40kVA	50kVA	80kVA	100kVA	125kVA	150kVA		
Power Module Capacity	20kVA	25kVA	20kVA	25kVA	20kVA	25kVA		
Power Module Quantity	200077			4				
Input	2			4	6			
Wiring Method		3 Phase+N+PE						
Rated Voltage				VAC(line-line)				
Rated Frequency				60Hz				
Voltage Range	305VAC ~ 477VA	C (line-line) full lo			d derating linearly fr	rom 100% to 80%		
Frequency Range		· (ee)		~70Hz	a aoraang mroarry n			
Power Factor				.99				
THDi		< 3%	(linear full load);		ull load)			
Bypass		370	(intedictional)	ove (Herrimedia)	an rodd)			
Rated Voltage			380/400/415V	AC(line voltage)				
Voltage Range	Factory setting -20°	%~+15%: settable			lower limit:-10%,-15%	5 -20% -30% -40%		
Frequency Range					z,±2Hz,±3Hz,±10%H			
Overload Capacity	Nated frequ	Jeney 30/00112, 11		; >150% for 200ms		z(by derdait)		
Battery			Trove for foriginal	, 10070101 2001110				
Battery Voltage		±192VDC (360~	528VDC; 30 ~ 44 u	nits settable defa	gulted by 32 units)			
Output		-172730 (000	020120, 00 110	into octubro, don	adired 27 02 di iire)			
Rated Voltage			380V/400V/4	415V(line-line)				
Rated Frequency				60Hz				
Power Factor				1				
Voltage Accuracy		≤±1.0%	@ balanced load:	· ≤±5.0%@ unbaland	ced load			
Frequency Accuracy		≤±1.0%@ balanced load; ≤±5.0%@ unbalanced load 50/60Hz±0.01%						
Frequency Tracking Range	Settable, ±0.5Hz~±5Hz							
THDu		≤2			oad)			
Three-Phase Phase Accuracy		≤2%(100% linear load) , ≤4%(nonlinear load) 120°±1°						
Crest Factor	3:1							
Overload	<105%, long run; <110%, 60mins; 110~125%, 10mins; >125~150%, 1mins; >150%, 200ms							
System	, , ,			,	, , , , ,	, , , , , , , , , , , , , , , , , , , ,		
System Efficiency		96%@	double conversion	mode. ≥99%@EC	O mode			
Display				uch screen				
Wiring			Bottom in	ac., co. co.,	Back i	n		
Language	Chinese, English; optional: Russian, Italian, Spanish, German, etc.							
Protection Class	Chinese, English; optional: Russian, Italian, Spanish, German, etc.							
Communication	RS232/RS485/SNMP card (optional) / dry contact (optional)							
Working Condition	Temperature: 0~40°C; humidity: 0~95%(no condensation)							
Noise	<60dB@1 meter							
Altitude	<10	000 meters, deratir			100 meters increase	ed		
Cabinet Type	<1000 meters, derating, > 1000 meters, derating 1% if every 100 meters increased 2 Modules 6 Modules							
Size								
System W x D x H (mm)	482.6 x 800	x 353.2(8U)	482.6 x 80	00 x 531(12U)	482.6 x 900	0 x 796(18U)		
Module W x D x H (mm)				0 x 86(2U)				
Weight								
System(kg)	50	5		64	80	0		
Module(kg)				、25(25kVA)				

^{*} Specifications are subject to change without prior notice.

15 HQ-MR Series

Model	HQ-M120R	HQ-M150R	HQ-M180R					
Rated Capacity	40kVA	50kVA	60kVA					
Power Module Capacity	120kVA/120kW	150kVA/150kW	180kVA/180kW					
Power Module Quantity	3							
Input								
Wiring Method		3 Phase+N+PE						
Rated Voltage		380/400/415VAC(line-line)						
Rated Frequency		50/60Hz						
Voltage Range		304 ~ 478Vac* Voltage Range (full load)						
Frequency Range		40Hz~70Hz						
Power Factor		>0.99						
THDi	< 3%	(linear full load); < 5% (non-linear full la	oad)					
Bypass								
Rated Voltage		380/400/415VAC(line voltage)						
Voltage Range	Factory setting -20% ~ +15%; settabl	e, upper limit:+10%,+15%,+20%,+25%; low	er limit:-10%,-15%, -20%, -30%,-40%					
Frequency Range		equency range can be set ±0.5Hz,±1Hz,±2H						
Overload Capacity		110% for long run; >150% for 200ms						
Battery								
Battery Voltage	±240VDC(360	0~528VDC;30~44 units settable,defaulted l	by 40 units)					
Output								
Rated Voltage		380V/400V/415V(line-line)						
Rated Frequency		50/60Hz						
Power Factor	1							
Voltage Accuracy	≤±1.0%	6@ balanced load; ≤±5.0%@ unbalanced	oad					
Frequency Accuracy		50/60Hz±0.01%						
Frequency Tracking Range	S	Settable,±0.5Hz~±5Hz;factorysetting±3Hz						
THDu	≤2	2%(100% linear load) , ≤4%(nonlinear load)						
Three-Phase Phase Accuracy		120°±1°						
Crest Factor		3:1						
Overload	< 105%, long run; < 110%, 6	Omins; 110~125%, 10mins; > 125~150	%, 1mins; > 150%, 200ms					
System								
System Efficiency	96%@	double conversion mode, >99%@ECO m	ode					
Display	10" LCD touch screen							
Wiring	Back in							
Language	Chinese, English; optional: Russian, Italian, Spanish, German, etc.							
Protection Class		IP20						
Communication	RS232/RS485/SNMP card (optional) / dry contact (optional)							
Working Condition	Temperature: 0~40°C; humidity: 0~95%(no condensation)							
Noise	<60dB@1 meter							
Altitude	<1000 meters, derating, > 1000 meters, derating 1% if every 100 meters increased							
Cabinet Type		3 Modules						
Size								
System W x D x H (mm)		482.6×850×711 (16U)						
Module W x D x H (mm)		440×720×130 (3U)						
Weight								
W Gigitt								
System(kg)		66						

^{*} Specifications are subject to change without prior notice.

17 HQ-M Series Modular UPS 20-1200kVA

Model	HQ-M80	HQ-M100	HQ-M140	HQ-M175	HQ-M240	HQ-M300			
Rated Capacity	80kVA	100kVA	140kVA	175kVA	240kVA	300kVA			
Power Module Capacity	20kVA	25kVA	20kVA	25kVA	20kVA	25kVA			
Power Module Quantity	4 7 12								
Input									
Wiring Method	3 Phase+N+PE								
Rated Voltage	380/400/415VAC(line-line)								
Rated Frequency			50/	60Hz					
Voltage Range	304VAC ~ 478VAC (line-line) full load; 304VAC ~ 228VAC (line-line) Load derating linearly from 100% to 80%								
Frequency Range	40Hz~70Hz								
Power Factor			>().99					
THDi		< 3%	(linear full load);	< 5% (non-linear full le	oad)				
Bypass									
Rated Voltage			380/400/415V	AC(line voltage)					
Voltage Range	Factory setting -:	20%~+15%: settab		+15%,+20%,+25%; low	er limit:-10% -15%	-20% -30% -40%			
Frequency Range				be set ±0.5Hz,±1Hz,±2l					
Overload Capacity	rtatoa irot	14401167 667661127 11	, , ,	; >150% for 200ms		, 40.44.0,			
Battery			Trove for foriginal	, 10070 101 2001110					
Battery Voltage		+192\/DC (360.	~ 528VDC · 30 ~ 11 i	units settable, defaulte	ad by 32 units)				
Output		=172VDC (500	320000, 30 440	arits settable, derdate	cd by 32 driits)				
Rated Voltage			380\//400\//	415V(line-line)					
Rated Frequency				60Hz					
Power Factor			30)	1					
Voltage Accuracy		Z+1.00) (la a d				
,	≤±1.0%@ balanced load; ≤±5.0%@ unbalanced load								
Frequency Accuracy Frequency Tracking Range	50/60Hz±0.01% Settable, ±0.5Hz~±5Hz;±3Hz								
THDu									
Three-phase Phase Accuracy	≤2%(100% linear load), ≤4%(nonlinear load)								
Crest Factor		120°±1°							
Overload	3:1								
System	<105%, long run; <110%, 60mins; 110~125%, 10mins; >125~150%, 1mins; >150%, 200ms								
System Efficiency	2048/@ dauble conversion made 2008/2000 made								
Display	≥96%@ double conversion mode, ≥99%@ECO mode 7" touch screen + LED								
Wiring	Rott	om in			Ton	in			
Standard	Bottom in Top in and bottom in Top in								
Protection Class	IEC62040-1-1; IEC62040-2; IEC62040-3								
Feeder Protection	IP20								
Communication	Standard: isolating switch, optional: fuse								
Optional	RS232/ RS485/ SNMP (optional) / Dry contact card (optional)								
·	Dust-proof net, lightning protection module, LBS cable, earthquake-proof components, temperature and humidity sensor								
Working Condition	Temperature: 0 ~ 40°C; humidity: 0~95%(no condensation)								
Noise	<65dB@1 meter								
Altitude	<1000 meters, no derating, > 1000 meters, derating 1% if every 100 meters increased								
Cabinet Type	4 Modules 7 Modules 12 Modules								
Size	(00 0	50 1000							
System W x D x H (mm)	600 x 850 x 1200 600 x 850x 1600 600 x 1010 x 2000								
Module W x D x H (mm)	440 x 690 x 86 (2U)								
Weight									
System(kg)	145 210 239								
Module(kg)	24(20kVA)、25(25kVA)								

Model	HQ-M200	HQ-M300	HQ-M400	HQ-M500	HQ-M600	HQ-M800	HQ-M1200
Rated Capacity	200kVA	300kVA	400kVA	500kVA	600kVA	800kVA	1200kVA
Power Module Capacity			50/	60kVA		60kVA	50/60kVA
Power Module Quantity	4+1	6+1/5+2	8+4	10+2	12	14	24
Input							
Wiring Method				3 Phase+N+PE			
Rated Voltage			380/	400/415VAC(line	-line)		
Rated Frequency				50/60Hz			
Voltage Range	304VAC ~ 47	8VAC (line-line)	full load; 304V	AC ~ 228VAC(lin	ne-line) load dera	ting linearly from	100% to 80%
Frequency Range				40Hz~70Hz			
Power Factor				>0.99			
THDi		<	3% (linear full le	oad) ; <5% (n	on-linear full load	d)	
Bypass							
Rated Voltage			380/40	00/415VAC(line v	oltage)		
Voltage Range	Factory se	etting -20% ~ +159				imit:-10%20%	-30%40%
Frequency Range		equency 50/60Hz					
Overload Capacity	rated ii	5que.15y 55,551.1		ong run, > 150%		0.12, 1070.12(0)	aoraan,
Battery				gran,			
Battery Voltage		±240VDC (3	360 ~ 528VDC · 3	30 ~ 44 units sett	able, defaulted	by 40 units)	
Output			020120,	77 41 1110 0000	asio, acraaitoa	2, 10 0	
Rated Voltage			380\	//400V/415V(line	-line)		
Power Factor			000	1	1110)		
Rated Frequency				50/60Hz			
Voltage Accuracy		≤ ·	+1.0%@ halance		unbalanced loc	ıd	
Frequency Accuracy			-1.070@ Dalai 100	50/60Hz±0.01%	y aribaianeea iee		
Frequency Tracking Range							
THDu	Settable, ±0.5Hz~±5Hz;±3Hz						
Three-phase Phase Accuracy		≤2%(100% linear load), ≤4%(nonlinear load) 120°±1°					
Crest Factor							
Overload	3:1 <105%, long run; <110%, 60mins; 110~125%, 10mins; >125~150%, 1mins; >150%, 200ms						
System	< 105 % ,	long run, < no	70, OUTIIITS, TTO	12576, 101111115	, > 125 150 %,	11111115, > 150 /6	, 2001115
Efficiency	96.5%@ double conversion mode						
Display	10.4" touch screen +LED						
Wiring	support top in and bottom in Top in support top in and bottom in						
Standard	IEC62040-1-1; IEC62040-2; IEC62040-3						
Protection Class	IP20						
Optional	SNMP card, parallel components, lightning protection components, dust-proof net, LBS, dry contact card						
Working Condition	Temperature: 0~40°C; humidity: 0~95%(no condensation)						
Noise	< 70dB @ 1meter						
Altitude	<1000 meters, no derating, > 1000 meters, derating 1% if every 100 meters increased						
Cabinet Type	5	7	ueruting, > 1000	meters, derating 12	g 170 II every 100	14	u 24
**	3	,		12		14	۷4
Size	600 v 8E0 v 2000	600 v 1100 v 2000		1000 x 1100 x 200	00	1800 v 850 v 2000	2000 v 1100 v 2000
System W x D x H (mm)							
Module W x D x H (mm)	440 x 720 x 130 (3U)						
Weight System(kg)	100	286.5		372.5		/10	745
System(kg)						745	
Module(kg)	33.5(50kVA), 35(60kVA)						

^{*} Specifications are subject to change without prior notice.
* Output derating when battery units are 30/32/34.

19 Cases

Laos Golden Triangle Special Economic Zone

20 units of HQ-M series UPS were used in this project to provide high-quality power supply for five buildings



Xinchuang Cloud Data Center

3 units of 500KVA HQ-M series UPS were used in this project





Tianfu Cloud Computing Center

Tianfu Cloud Computing Center is the biggest datacenter in Sichuang Province, Evada provides 20 units of HQ-M series 600KVA UPS in this project

The Big Data Center for IoT

Several sets of 500kVA HQ-M series UPS were used in this project





Fuzhou Metro

There are 9 lines with a total length of 338.12km in Fuzhou urban rail transit network planning. Evada HQ-M Series modular UPS provides reliable power supply guarantee for Fuzhou Metro Hub





More Cases:

Telecommunication Operator Data Center project in Russia

Affiliated Hospital of Tianjin Armed Police Medical College Data Center

Henan Xinyang Central Hospital

Science and Technology Building of Tsinghua

ABA Electric Power Co., Ltd. -State Grid Sichuan

Yinchuan Telecommunication Control Room Project Qilu Petrochemical Headquarter Data Center Project

